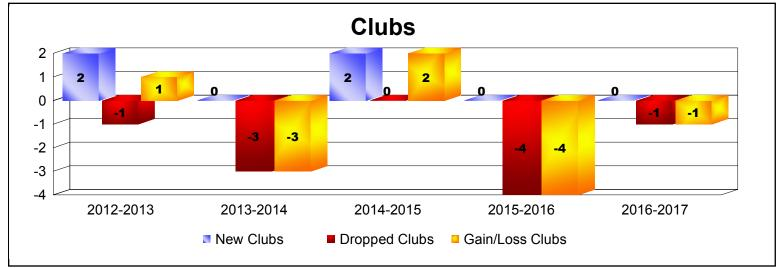
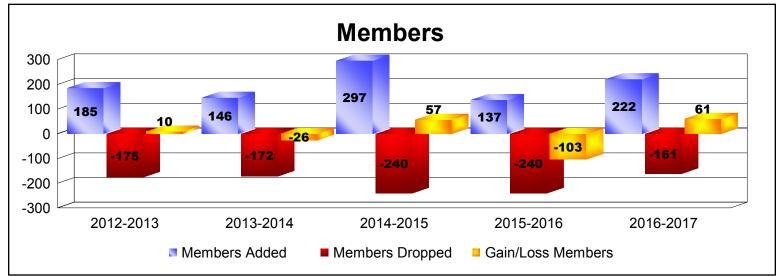
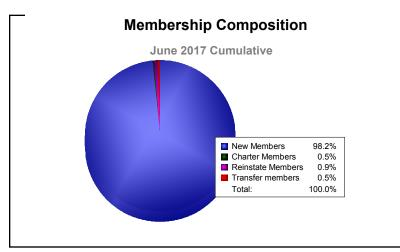
District LC 4

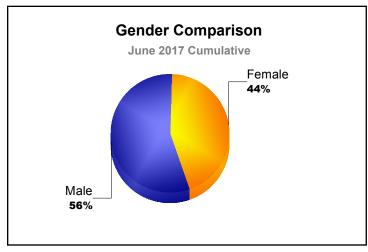
As of June 2017 Cumulative

Year	New Clubs	Dropped Clubs	Gain/ Loss Clubs	New Members	Charter Members	Reinstate Members	Transfer Members	Total Member Added	Total Members Dropped	Gain/ Loss Members
2012-2013	2	-1	1	137	42	5	1	185	-175	10
2013-2014	0	-3	-3	133	2	7	4	146	-172	-26
2014-2015	2	0	2	227	48	19	3	297	-240	57
2015-2016	0	-4	-4	127	4	4	2	137	-240	-103
2016-2017	0	-1	-1	218	1	2	1	222	-161	61
Average	1	-2	-1	168	19	7	2	197	-198	0









MBR0065 Page 1 of 1 7/21/2017 12:49:07PM